Capital World Growth and Income Fund®

Fiscal year-end summary: 11/30/23

Growth-and-income fund



The fund balances income with growth, offering investors an opportunity to participate in dynamic markets outside the United States.

Ticker symbols: A shares: CWGIX

C shares: CWGCX

F-1 shares: CWGFX F-2 shares: WGIFX

F-3 shares: FWGIX

R-3 shares: RWICX

Testing global waters

Capital World Growth and Income Fund invests chiefly in blue chip companies listed on the world's largest stock markets. Many are familiar companies that produce well-known products. In addition to growth opportunities, the fund's managers search for established companies that have a history of paying regular dividends.

The value of dividends

The ability to search the world for income opportunities has given the fund added diversity and has helped reduce volatility. The impact of dividends has been profound: Over the past 20 fiscal years ending November 30, 2023, reinvested income has accounted for 60.58% of the total return of the MSCI All Country World Index (MSCI ACWI).

Tempered volatility

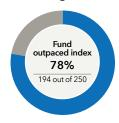
The fund's income component has historically helped temper volatility during market declines. The fund has held up better than the S&P 500 Index in five of the six market declines of 15% or more during the fund's lifetime.*

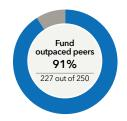
Figures shown are past results for Class A shares and are not predictive of results in future periods. Current and future results may be lower or higher than those shown. Prices and returns will vary, so investors may lose money. Investing for short periods makes losses more likely. Unless otherwise indicated, results shown are at net asset value and do not reflect a sales charge. If the 5.75% maximum Class A sales charge had been deducted, results would have been lower. For current information and month-end results, visit capitalgroup.com.

Historically strong long-term results

The fund has frequently outpaced its primary index – the MSCI All Country World Index (ACWI) – and its peers over rolling monthly 10-year periods from first month-end after fund inception date on 3/26/93 through 12/31/23.

Percentage of rolling periods in which:





Average excess return when:



S&P 500 Index, a market capitalization-weighted index based on the results of approximately 500 widely held common stocks, and the MSCI ACWI, a free-float-adjusted market capitalizationweighted index that measures equity market results of more than 40 developed and emerging markets, including the U.S., are unmanaged and, therefore, have no expenses. Investors cannot invest directly in an index. There have been periods when the fund has lagged the index. MSCI ACWI results reflect dividends gross of withholding taxes through December 31, 2000, and net of withholding taxes thereafter. The peer category is the Morningstar US Fund Global Large-Stock Blend category average. There may be funds within these categories that outpaced or lagged their category average and/or the American Funds. To facilitate the comparison of our funds to one another and peers, we have used the indexes/index blends as described here. For more information about each fund's benchmark index, visit capitalgroup.com. Returns shown for indexes include reinvested dividends.

Investments are not FDIC-insured, nor are they deposits of or guaranteed by a bank or any other entity, so they may lose value.

^{*}Through 12/31/23. Major market declines are based on a decline in price of 15% or more (without dividends reinvested) in the unmanaged S&P 500 with 100% recovery between declines (except for the period between 3/9/09 and 4/29/11 declines, which recovered 77%).

Experienced portfolio management

The fund's ten portfolio managers each manage a portion of fund assets independently and have a median 29 years of investment industry experience as of the prospectus dated 2/1/24. A group of investment analysts also manages a portion of the fund.



Alfonso Barroso 29 years

Sung Lee

30 years



Jeremy Burge 42 years



Michael Cohen 33 years



30 years



Jin Lee 28 years



Reed Lowenstein

26 years

Lara Pellini 22 years



Renaud Samyn 22 years



Diana Wagner 27 years

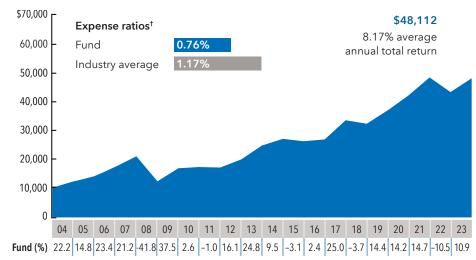
Geographic breakdown by region

	at 11/30/23
United States	47.9%
Europe	25.6
Asia/Pacific Basin	15.5
Other (Including Canada & Latin America)	7.4
Cash & equivalents*	3.7

Industry holdings

	at 12/31/23
Semiconductors & semiconductor equipment	10.9%
Pharmaceuticals	6.1
Aerospace & defense	5.6
Oil, gas & consumable fuels	5.1
Software	5.0
Other industries	63.4
Non US Bonds	0.2
Cash & equivalents*	3.7

Results of a hypothetical \$10,000 investment (12/1/03-11/30/23)



Portfolios are managed, so holdings will change. Certain fixed income and/or cash and equivalents holdings may be held through mutual funds managed by the investment adviser or its affiliates that are not offered to the public.

Average annual total returns for periods ended 12/31/23 after payment of the 5.75% maximum up-front sales charge for Class A shares:

5 years: 9.34% 10 years: 6.60% 1 year: 13.86% Expense ratio: 0.76%

*Cash and equivalents includes short-term securities, accrued income and other assets less liabilities. It may also include investments in money market or similar funds managed by the investment adviser or its affiliates that are not offered to the public.

[†] Source for industry average: Lipper Global Funds Average, which represents funds that invest at least 25% of their portfolios in securities traded outside the U.S. and that may own U.S. securities as well. The industry average expense ratio is based on statistics for front-end load funds (excluding funds of funds) for the most recent fiscal year-ends available through

Investment results assume all distributions are reinvested and reflect applicable fees and expenses. Past results are not predictive of results in future periods. When applicable, results reflect fee waivers and/or expense reimbursements, without which they would have been lower. Visit capital group.com for more information. The fund's expense ratio is as of the prospectus available at the time of publication.

Investors should carefully consider investment objectives, risks, charges and expenses. This and other important information is contained in the fund's prospectus and summary prospectus, which can be obtained from a financial professional and should be read carefully before investing.

Investing outside the United States involves risks, such as currency fluctuations, periods of illiquidity and price volatility, as more fully described in the prospectus. These risks may be heightened in connection with investments in developing countries. If used after 3/31/24, this sheet must be accompanied by a current American Funds guarterly statistical update.

The S&P 500 Index ("Index") is a product of S&P Dow Jones Indices LLC and/or its affiliates and has been licensed for use by Capital Group. Copyright © 2024 S&P Dow Jones Indices LLC, a division of S&P Global, and/or its affiliates. All rights reserved. Redistribution or reproduction in whole or in part is prohibited without written permission of S&P Dow Jones Indices LLC.

Source: MSCI. MSCI has not approved, reviewed or produced this report, makes no express or implied warranties or representations and is not liable whatsoever for any data in the report. You may not redistribute the MSCI data or use it as a basis for other indices or investment

© 2024 Morningstar, Inc. All rights reserved. For institutional use only. The information contained herein: (1) is proprietary to Morningstar and/or its content providers; (2) may not be copied or distributed; and (3) is not warranted to be accurate, complete or timely. Neither Morningstar nor its content providers are responsible for any damages or losses arising from this information. Past performance is no guarantee of future results.

This content, developed by Capital Group, home of American Funds, should not be used as a primary basis for investment decisions and is not intended to serve as impartial investment or fiduciary advice.

All Capital Group trademarks mentioned are owned by The Capital Group Companies, Inc., an affiliated company or fund. All other company and product names mentioned are the property of their respective companies.

On or around July 1, 2024, American Funds Distributors, Inc. will be renamed Capital Client